
ELEIKO OLYMPIC FLAT BENCH

Art.no. 3062964, 3062965





CONTENTS

Read before installation and use	
Safety instructions	3
Warning labels	4
List of components	5
Assembly instructions	7
Tools needed	7
User guide	13
Purpose	13
General instructions for use	13
Product specifications	13
Care and maintenance	14
Preventive maintenance and inspections	14
Spare parts and service	14
Warranty	14



READ BEFORE INSTALLATION AND USE

Install and use this equipment in a place where access and supervision are specifically controlled by the owner.

Be sure to install the equipment on a stable base and level the equipment properly. Eleiko recommends that all equipment is secured to the floor and installed by a licensed contractor or an Eleiko installer.

This equipment is intended for indoor use only.

SAFETY INSTRUCTIONS

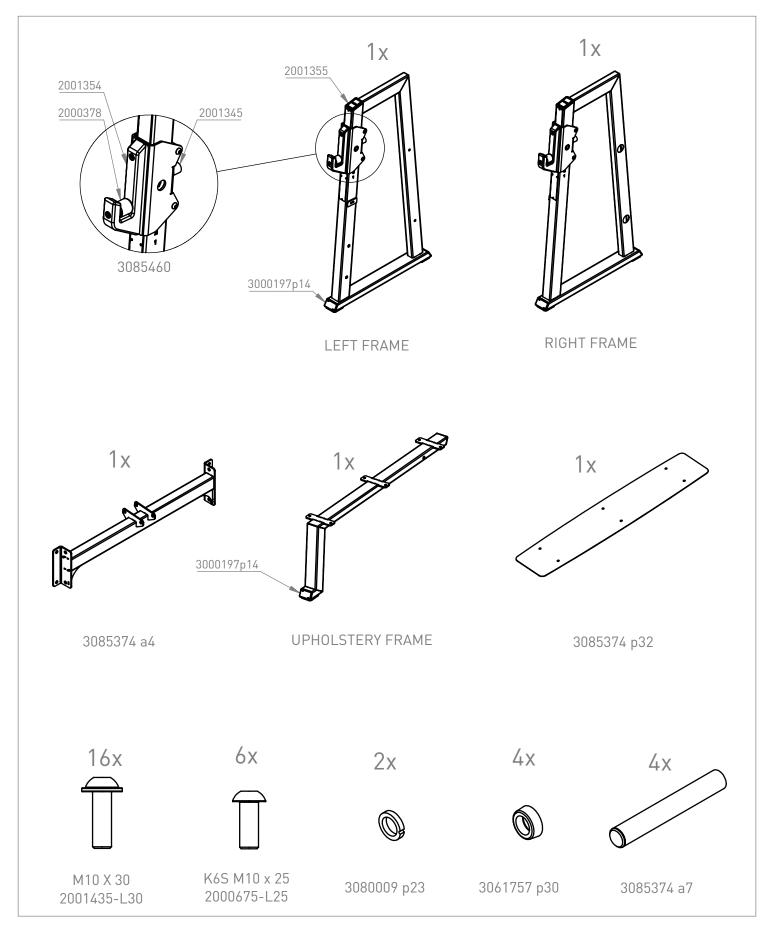
It is the responsibility of the purchaser of ELEIKO products to instruct all users and supervising personnel on proper usage of the equipment.

- 1. All included warnings (labels) and instructions MUST be read before the use of any Eleiko equipment. Only use the equipment as it is intended.
- 2. A user MUST get a medical examination and proper instructions before using any Eleiko equipment.
- 3. DO NOT let anyone, under any circumstances, use equipment that appears to be damaged. Do not try to repair any equipment before consulting an Eleiko technician.
- 4. DO NOT replace components of Eleiko equipment with other, none Eleiko, equipment (magnetic safety pin, frames, bars etc.). Do not improvise! If there are any doubts, consult an Eleiko representative prior to any intervention.
- 5. DO NOT overload the equipment and DO NOT try to exceed personal strength levels.
- 6. Children under the age of 14 must be supervised by an adult.
- 7. DO NOT remove any safety labels from the Eleiko equipment. Eleiko is not responsible if a label is removed. Replace damaged labels immediately.
- 8. Eleiko packaging for products an be made of wood. Be aware of splinters! You MUST use protective gloves and proper work wear.
- 9. Eleiko packaging material could be a risk when handling. Be aware of crushing! You MUST use work wear including protective gloves and hard shoes.
- 10. Eleiko products and packing material are heavy, You MUST use proper lifting techniques, work wear and hard shoes.

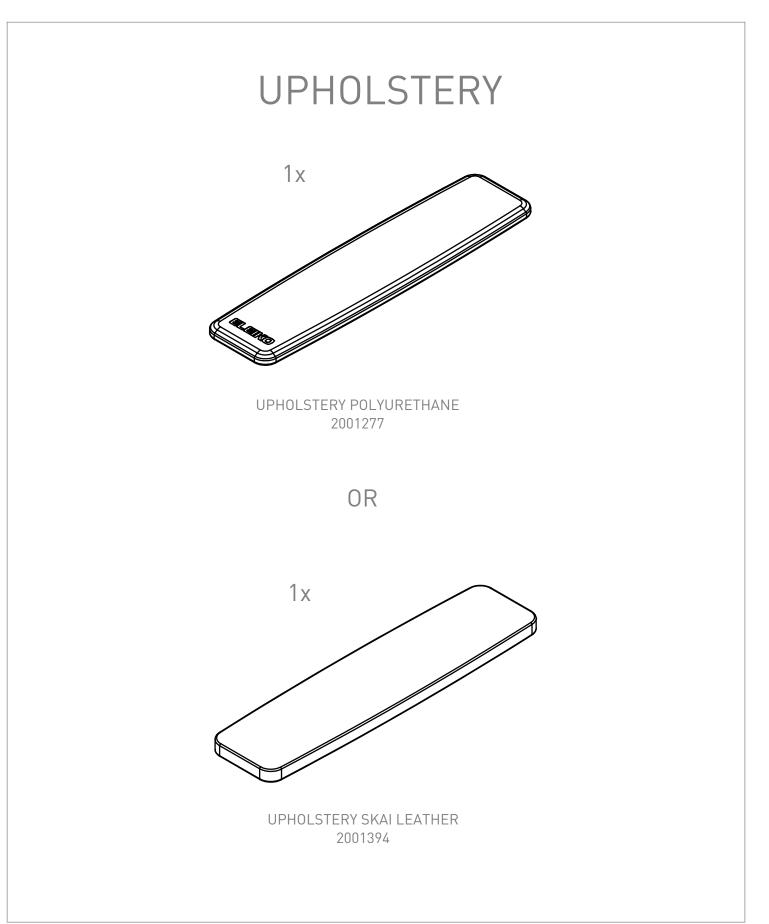
WARNING LABELS

	OUS INJURY COULD OCCUR IF THESE CAUTIONS ARE NOT OBSERVED
	all warnings and obtain proper instructions se of the equipment prior to using.
	0T attempt to fix broken or inoperable orment.
Obtai	he equipment only for its intended use. in proper instruction and DO NOT modify the oment
	in a medical exam before beginning an sise program.
	exercise if you feel faint or dizzy. Consult a ician if you are experiencing pain.
	ect the equipment before use. DO NOT use if oment appears damaged or inoperable.
	body and clothing free and clear of all ng parts
	ot use accessories or attachments not mmended by Eleiko.
	equipment is to be used only under qualified rvision.
on a s	e sure all equipment is set up and operated solid level surface. DO NOT use equipment up on an uneven or unstable surface.
	ren must not be allowed near this oment. Teenagers must be supervised.
DO N	OT REMOVE THIS LABEL
	MAGED CONTACT ELEIKO TO OBTAIN A ACEMENT ASTMF1749

LIST OF COMPONENTS

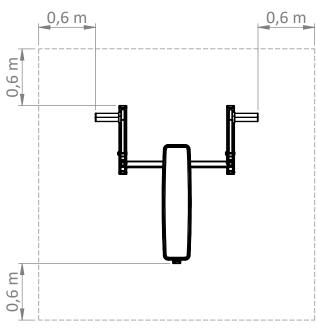


LIST OF COMPONENTS




ASSEMBLY INSTRUCTIONS


Before assembly, make sure you have enough clearance on all sides of the equipment, not less than 0,6 meters. Take in account the accessibility to remove and replace bar and weights.



TOOLS NEEDED You need the following tools to assemble the equipment.

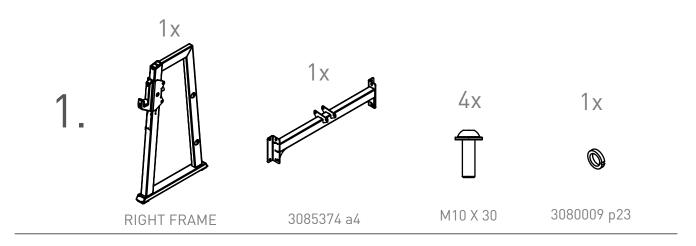


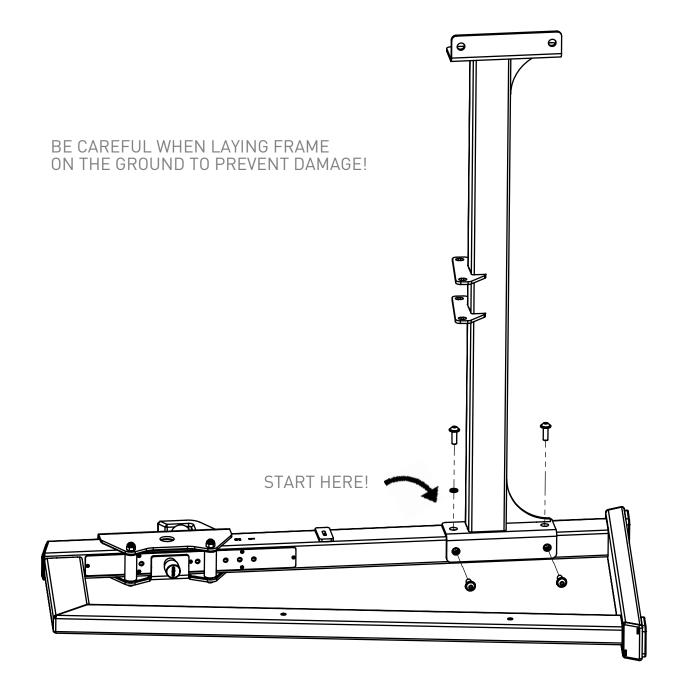




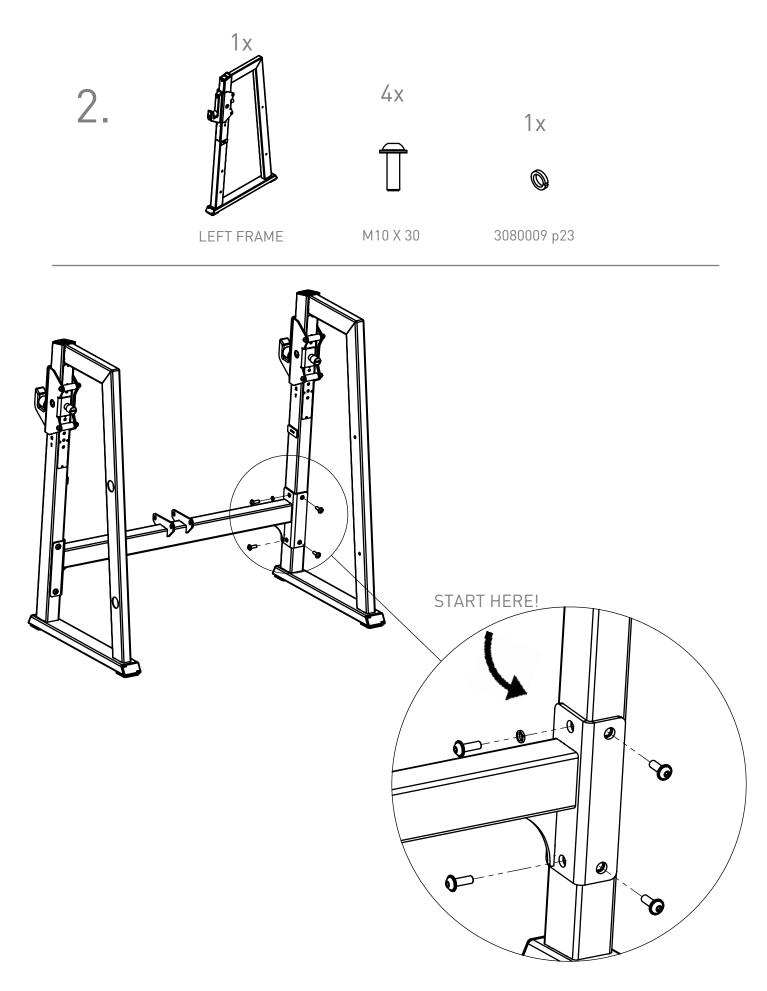
ALLEN KEY SIZE 6

NOTE: Do not use electric power tools for assembly.

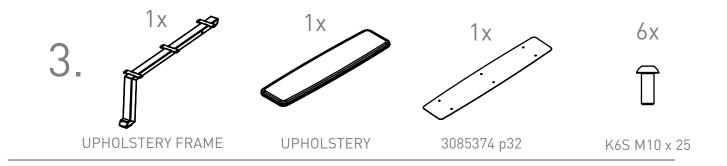


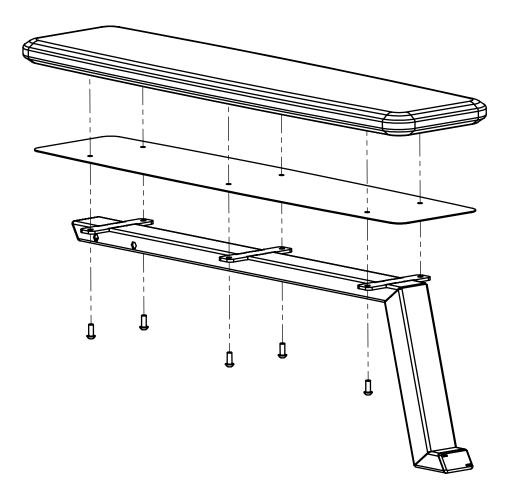


LOOSE SCREWS!



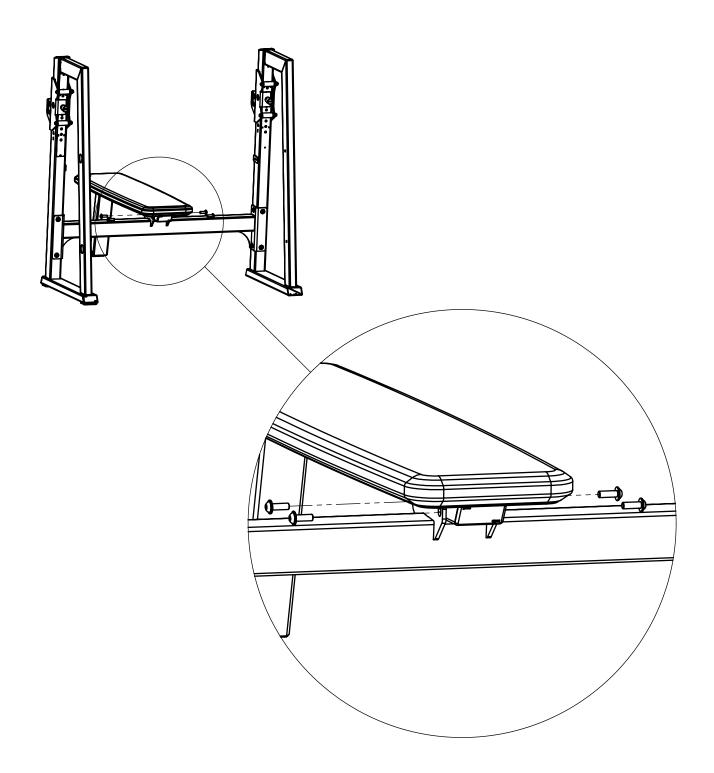
LOOSE SCREWS!



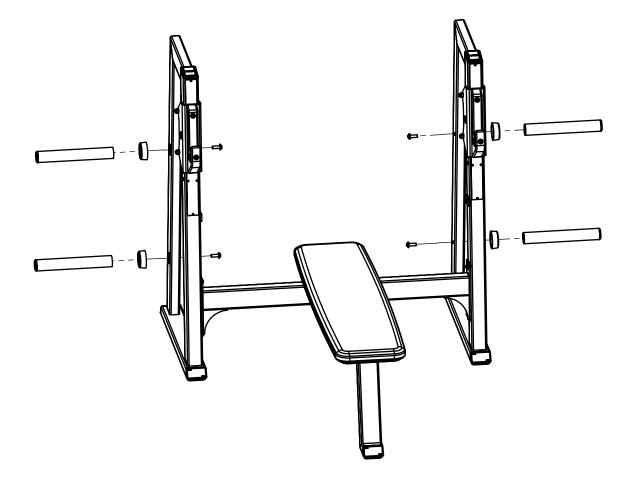




M10 X 30







TIGHTEN ALL SCREWS!

USER GUIDE

PURPOSE

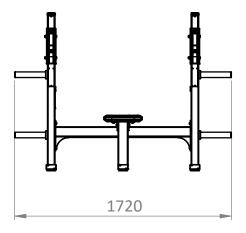
The unit is designed to be used for a variety of bench press excersises from a flat bench position.

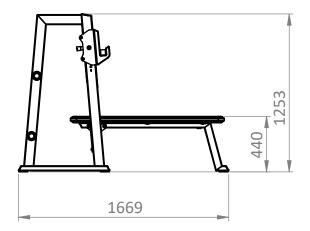
GENERAL INSTRUCTIONS FOR USE

- 1. Ideally use a barbell that meets or is IWF/IPF-certified.
- 2. Never stand on the pad and never put the barbell on the cushion.

PRODUCT SPECIFICATION

Max user weight	150 kg / 330 lbs
Max training weight	350 kg / 770 lbs
Product weight	75 kg / 165,3 lbs
Dimensions (L x W x H)	1669 x 1720 x 1253 mm 65,71 x 67,72 x 49.33"





CARE AND MAINTENANCE

PREVENTIVE MAINTENANCE AND INSPECTIONS

NOTE: The safety level of the equipment can only be maintained if it is examined regularly for damage and wear.

Daily:

· Cleaning of upholstery.

Regularly:

 \cdot Clean surfaces on the frames and tubes from dust and dirt.

 \cdot Check that all bolts between parts, walls and floors are properly tightened, according to recommendations.

 \cdot Check equipment for sharp edges. Replace parts with sharp edges.

· Check equipment structural frames and welds to ensure they are free from cracks, irregularities or any other abnormalities. If in doubt, consult an Eleiko representative before product use.

Cleaning and Care:

• Apply a mild soap detergent to a lint free cloth, then wipe down product surface.

 \cdot While it is safe to use an alcohol-based neutral pH7 solution on surface-treated steel elements of the benches and racks, take care to avoid pads and cushions.

· We recommend alcohol-free, bleach-free, and o-phenylphenol (OPP) ammonia-free wipes.

See also www.eleiko.com.

SPARE PARTS AND SERVICE

Contact Eleiko for spare parts and service:

Eleiko Group AB | Klastorpsvägen 18 | SE-302 62 HALMSTAD | Sweden E-mail: info@eleiko.com | Phone: +46 35 17 70 70 www.eleiko.com

WARRANTY

All products manufactured by ELEIKO are warranted to the original purchaser to be free from defects in workmanship and / or materials under normal use or service as follows:

- · 10 years on structural frame welds (NOT on moving parts).
- \cdot 1 year on wear and tear parts.
- \cdot 1 year on polyurethane upholstery.
- · 6 months on skai-leather upholstery.

Normal wear and tear do not fall under the 10-year warranty.

ELEIKO

Eleiko Group AB | Klastorpsvägen 18 | SE-302 62 HALMSTAD | Sweden E-mail: info@eleiko.com | Phone: +46 35 17 70 70

www.eleiko.com